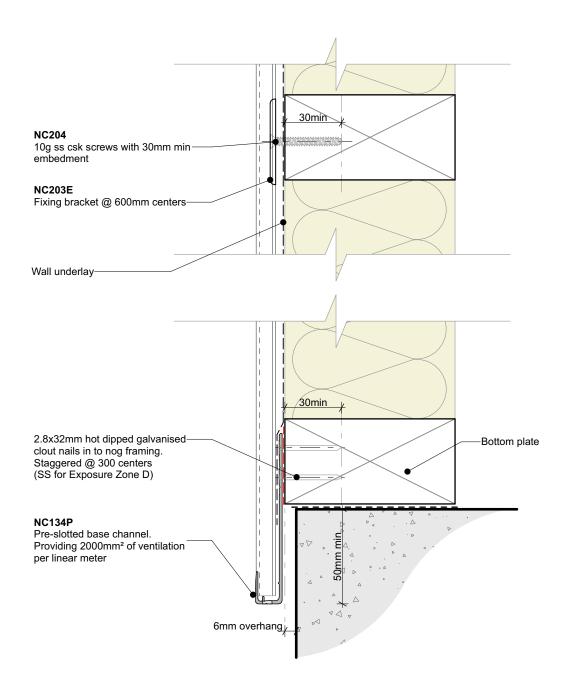


Nu-Wall Extruded Aluminium Cladding Installation specifications - Vertical orientation direct fix

1	NW-VDF-001	Typical installation - Timber frame
2	NW-VDF-002	Typical base channel fixing
3	NW-VDF-003	Typical base channel over timber floor
4	NW-VDF-004	Typical base channel over waterproof deck
5	NW-VDF-004b	Typical base channel over concrete slab
6	NW-VDF-005	Pre-Fabricated 90 deg base channel corner
7	NW-VDF-006	Typical corner NC107X and NC109X assembly
8	NW-VDF-007	Typical external 90 deg corner
9	NW-VDF-008	Internal 90 deg corner using NC107X and NC109X
10	NW-VDF-009	Typical inter storey or horizontal joint
11	NW-VDF-010	Typical sill section - NC247 and NC248 assembly
12	NW-VDF-011	Typical jamb section - NC247 and NC248 assembly
13	NW-VDF-012	Typical jamb section with negative detail filler
14	NW-VDF-013	Typical head section
15	NW-VDF-014	Soaker installation to window jamb
16	NW-VDF-015	Typical head flashing end detail
17	NW-VDF-016a	Typical soffit trim
18	NW-VDF-016b	Typical raking soffit
19	NW-VDF-016c	Typical inverse raking soffit
20	NW-VDF-017	Typical pipe penetration
21	NW-VDF-018	Typical apron, roof to wall junction
22	NW-VDF-019	Typical parapet to wall
23	NW-VDF-020	Typical deck to wall junction
24	NW-VDF-021	Typical roof and gutter to wall junction
25	NW-VDF-022	Notching board around window jamb
26	NW-VDF-023	Ripped board to end of wall junction
27	NW-VDF-024	Typical Nu-Wall fascia to soffit
28	NW-VDF-025	Typical Nu-Wall to fascia - soffit - wall (with alternative)
29	NW-VDF-026	Typical garage door head - jamb (Timber reveal)
30	NW-VDF-026b	Typical garage door head - jamb (Nu-Wall Reveal Profile)
31	NW-VDF-027	Typical Nu-Wall to brick internal corner
32	NW-VDF-028	Typical Nu-Wall to brick external corner NC138 and NC139
33	NW-VDF-029	Typical Nu-Wall to brick horizontal junction
34	NW-VDF-030	Typical Nu-Wall to brick vertical junction
35	NW-VDF-031	Typical Nu-Wall to concrete masonry vertical junction
36	NW-VDF-032	Typical Nu-Wall to concrete masonry external corner
37	NW-VDF-033	Typical Nu-Wall to concrete masonry internal corner

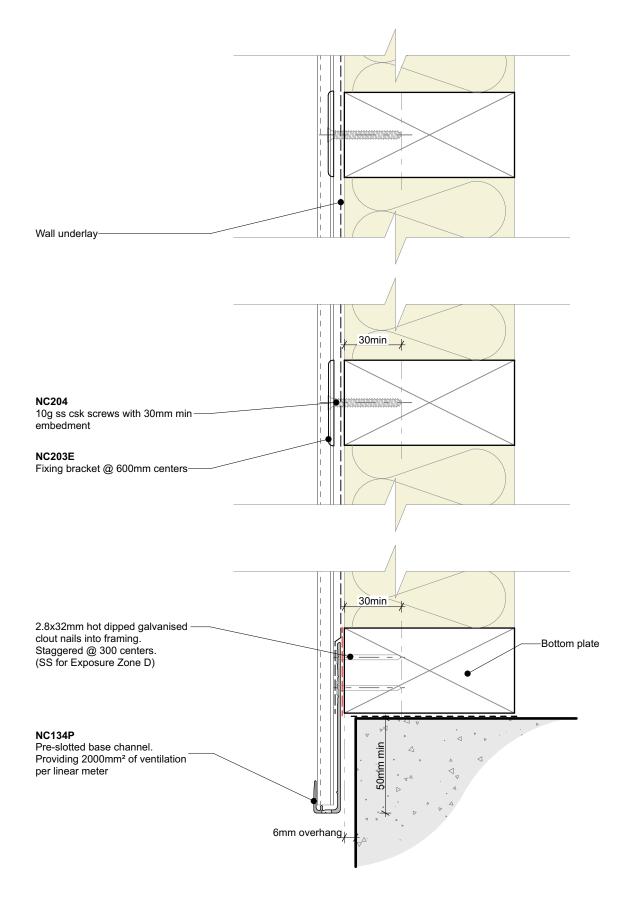








Nu-Wall cladding vertical direct fix	NW-VDF-001.02	
Typical installation - Timber frame	Drawn by: Nu-Wall	Date: 28/7/22
© 2021 copyright in this document is the property of Nu-Wall Aluminium Cladding Limited. All rights reserved. Nu-Wall is a registered trademark of Aluminium Product Brands NZ Limited	Checked by: RL, GT	Scale: 1:2 @ A4

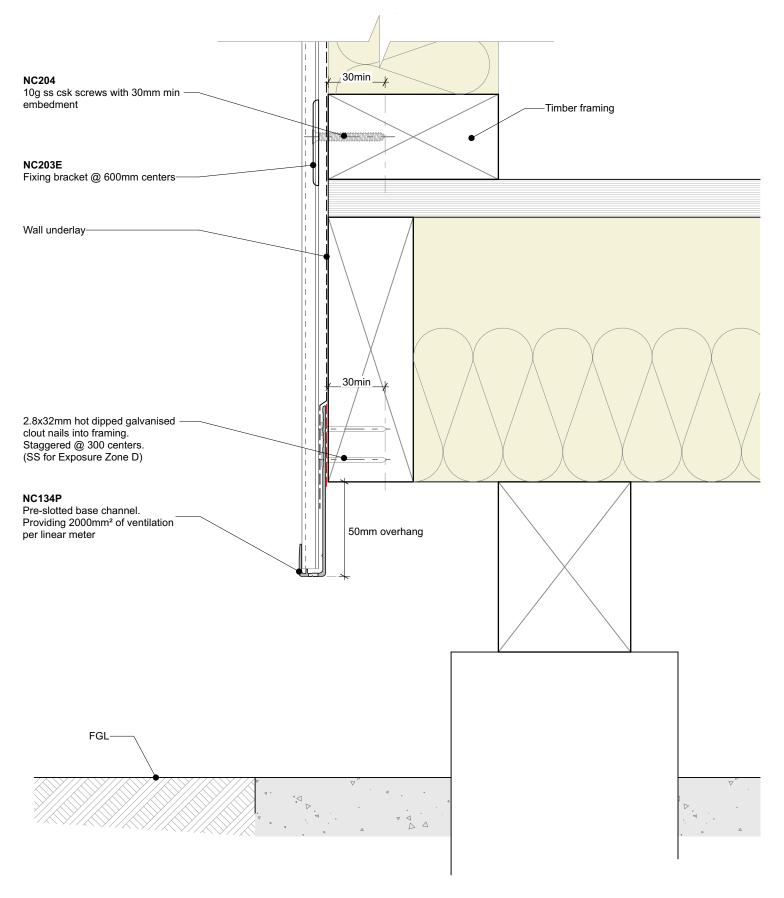








Nu-Wall cladding vertical direct fix	NW-VDF-002.02	
Typical base channel fixing	Drawn by: Nu-Wall	Date: 28/7/22
© 2021 copyright in this document is the property of Nu-Wall Aluminium Cladding Limited. All rights reserved. Nu-Wall is a registered trademark of Aluminium Product Brands NZ Limited	Checked by: RL, GT	Scale: 1:2 @ A4

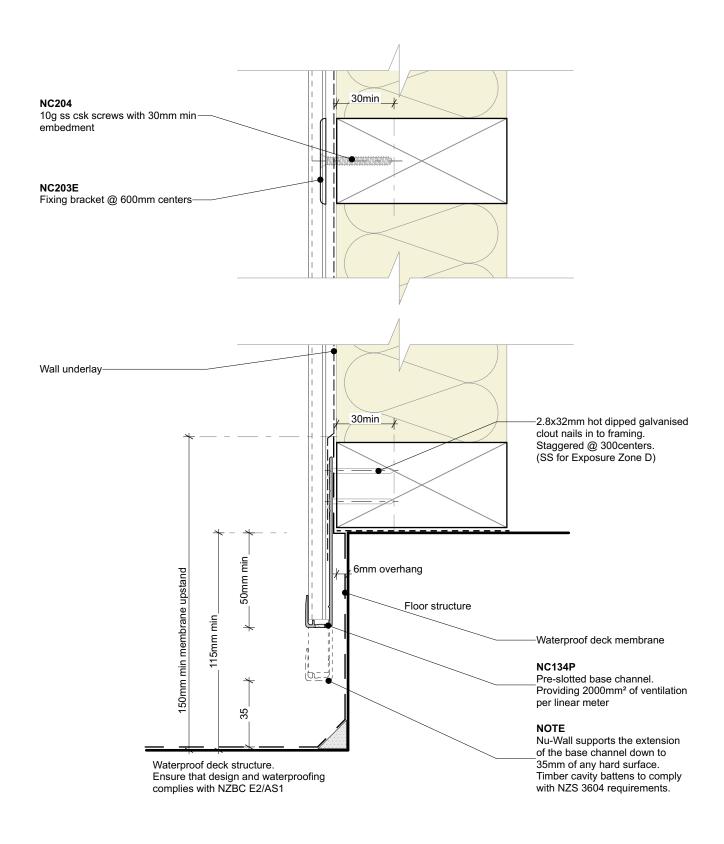








Nu-Wall cladding vertical direct fix	NW-VDF-003.02	
Typical base channel over timber floor	Drawn by: Nu-Wall	Date: 28/7/22
© 2021 copyright in this document is the property of Nu-Wall Aluminium Cladding Limited. All rights reserved. Nu-Wall is a registered trademark of Aluminium Product Brands NZ Limited	Checked by: RL, GT	Scale: 1:2 @ A4

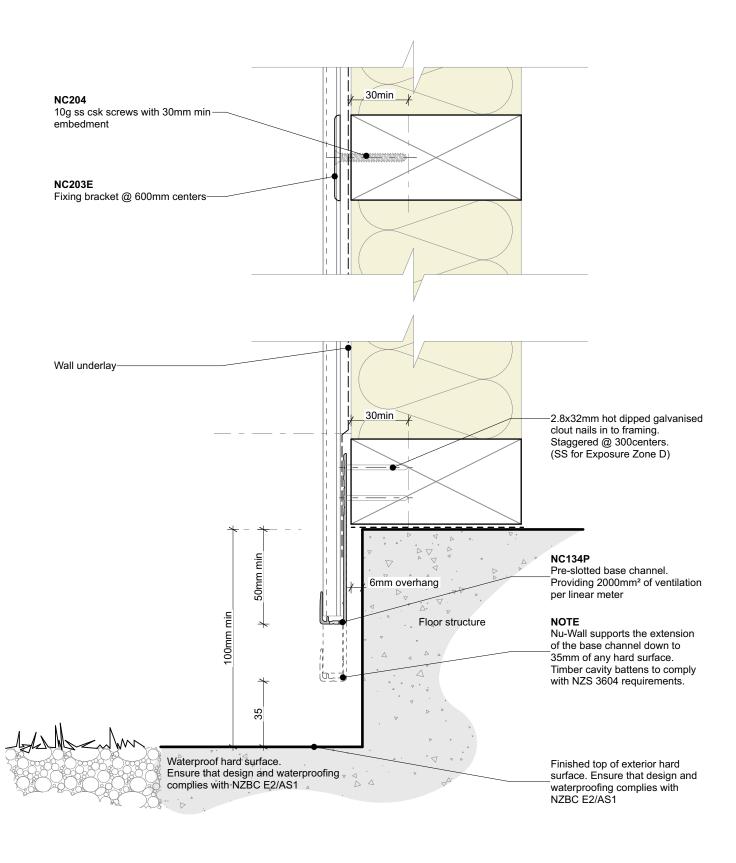








Nu-Wall cladding vertical direct fix	NW-VDF-004.02	
Typical base channel over waterproof deck	Drawn by: Nu-Wall	Date: 28/7/22
© 2021 copyright in this document is the property of Nu-Wall Aluminium Cladding Limited. All rights reserved. Nu-Wall is a registered trademark of Aluminium Product Brands NZ Limited	Checked by: RL, GT	Scale: 1:2 @ A4



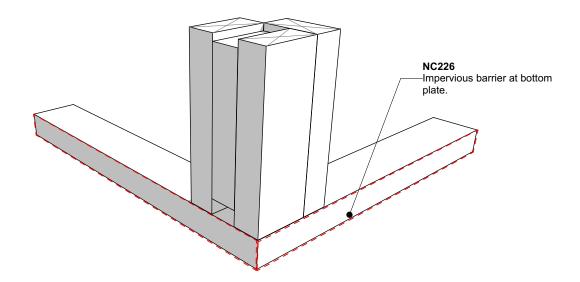




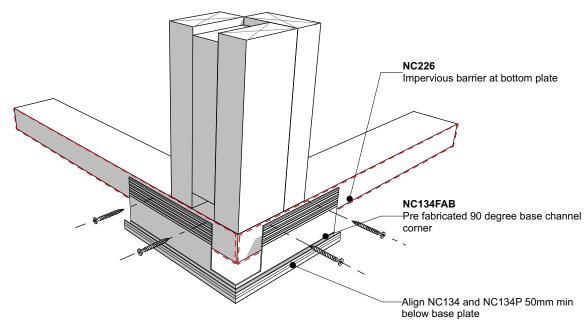


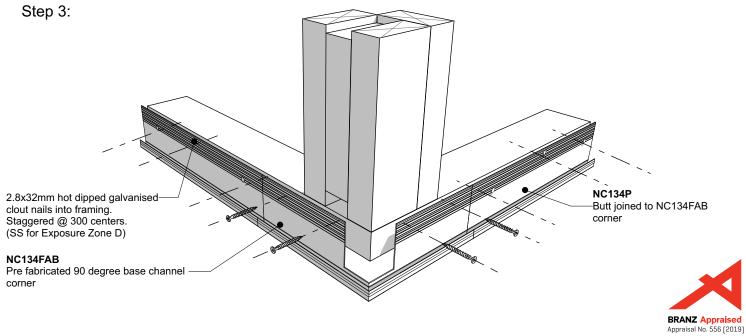
Nu-Wall cladding vertical direct fix	NW-VDF-004b.02	
Typical base channel over concrete slab	Drawn by: Nu-Wall	Date: 28/7/22
© 2021 copyright in this document is the property of Nu-Wall Aluminium Cladding Limited. All rights reserved. Nu-Wall is a registered trademark of Aluminium Product Brands NZ Limited	Checked by: RL, GT	Scale: 1:2 @ A4

Step 1:



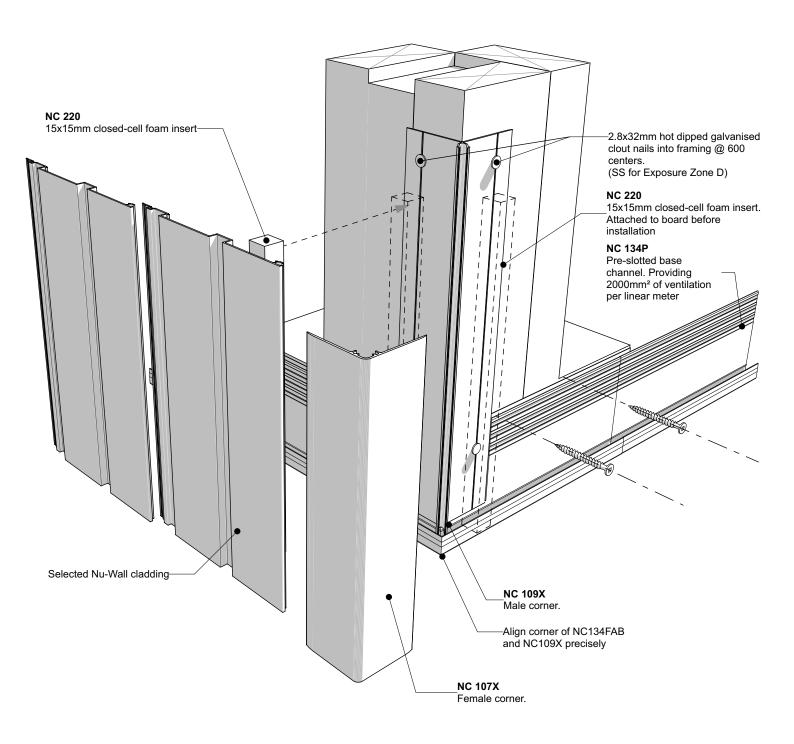
Step 2:





nu.
Wall
CLADDING

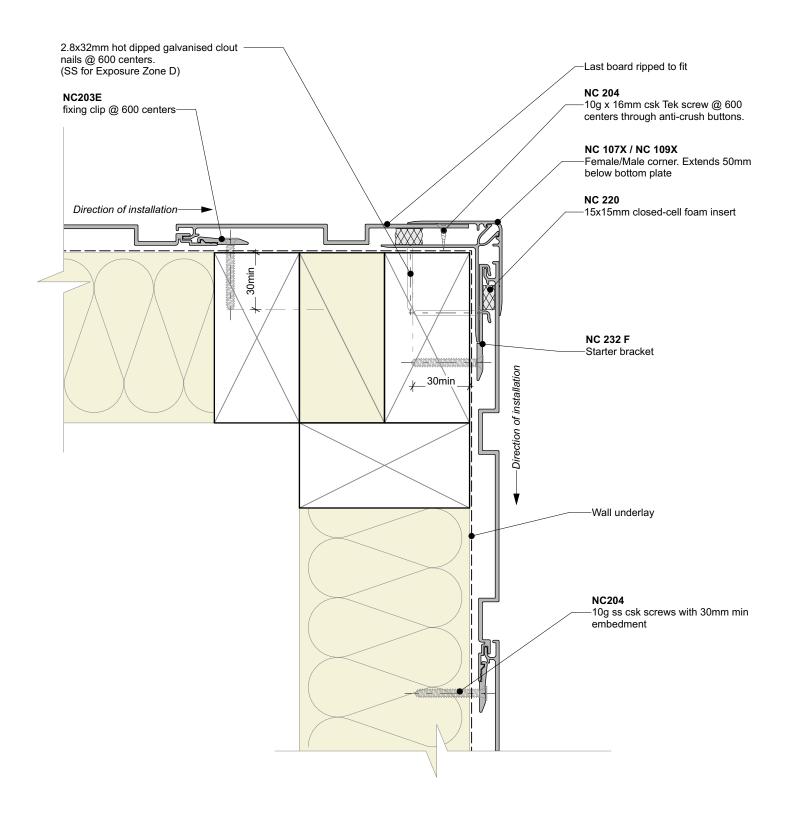
Nu-Wall cladding vertical direct fix	NW-VDF-005.02	
Pre-Fabricated 90 deg base channel corner	Drawn by: Nu-Wall	Date: 28/7/22
© 2021 copyright in this document is the property of Nu-Wall Aluminium Cladding Limited. All rights reserved. Nu-Wall is a registered trademark of Aluminium Product Brands NZ Limited	Checked by: RL, GT	Scale: NTS







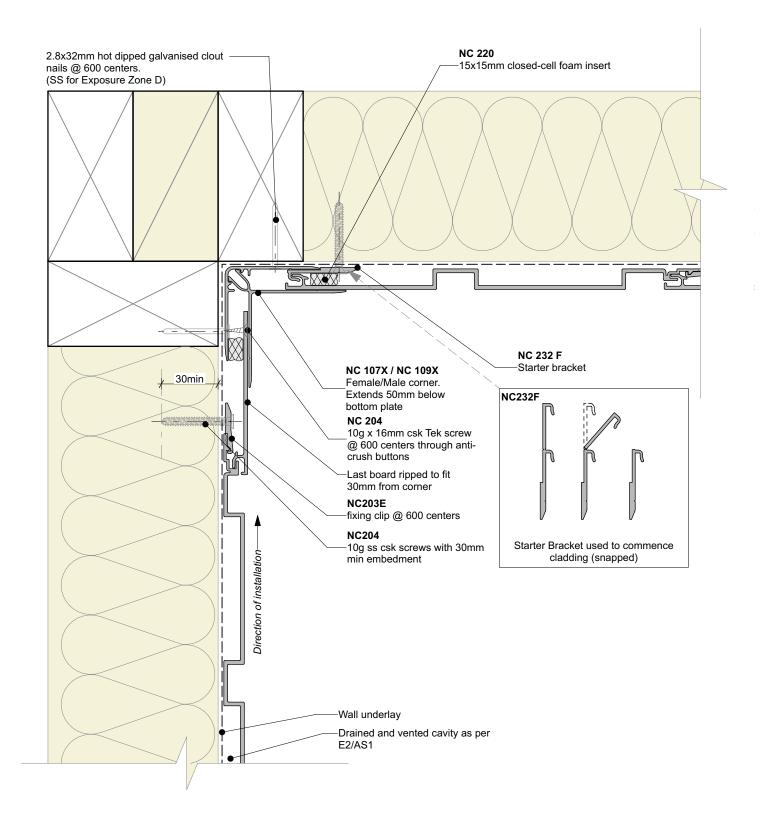
Nu-Wall cladding vertical direct fix	NW-VDF-006.02	
Typical corner NC107X and NC109X assembly	Drawn by: Nu-Wall	Date: 28/7/22
© 2021 copyright in this document is the property of Nu-Wall Aluminium Cladding Limited. All rights reserved. Nu-Wall is a registered trademark of Aluminium Product Brands NZ Limited	Checked by: RL, GT	Scale: NTS







Nu-Wall cladding vertical direct fix	NW-VDF-007.02	
Typical external 90 deg corner	Drawn by: Nu-Wall	Date: 28/7/22
© 2021 copyright in this document is the property of Nu-Wall Aluminium Cladding Limited. All rights reserved. Nu-Wall is a registered trademark of Aluminium Product Brands NZ Limited	Checked by: RL, GT	Scale: 1:2 @ A4



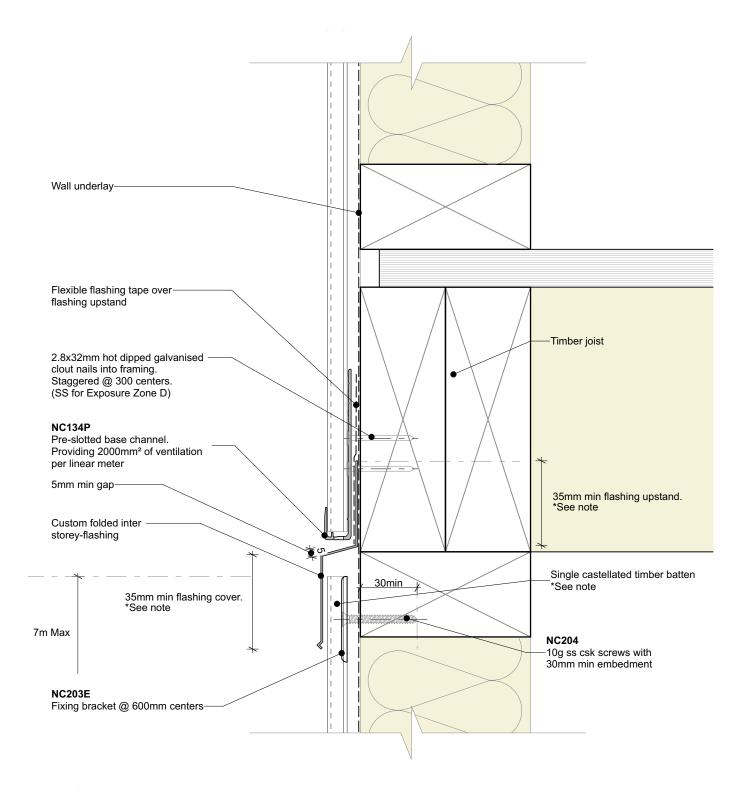




Nu-Wall cladding vertical direct fix
Internal 90 deg corner using NC107X and NC109X

© 2021 copyright in this document is the property of Nu-Wall Aluminium Cladding Limited. All rights reserved. Nu-Wall is a registered trademark of Aluminium Product Brands NZ Limited

NW-VDF-008.02			
Drawn by: Nu-Wall	Date:	28/7/22	
Checked by: RL, GT	Scale:	1:2 @ A4	



• This detail is to be used to limit continuous cavities to the lesser of two storeys or 7meters. Refer E2/AS1 Table 7 for flashing cover requirements

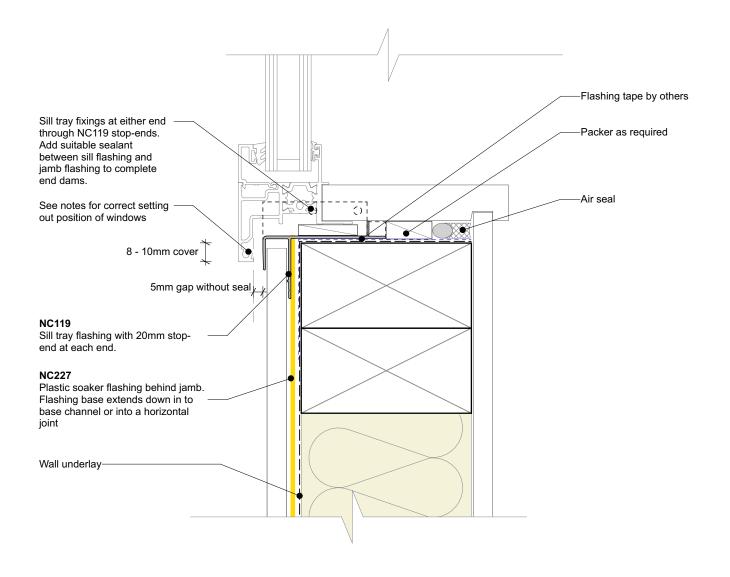
Inter storey flashing note:

• Nu-Wall offers pre-fabricated internal, external and stop-end sections. Contact Nu-Wall for assistance





Nu-Wall cladding vertical direct fix	NW-VDF-009.02	
Typical inter storey or horizontal joint	Drawn by: Nu-Wall	Date: 28/7/22
© 2021 copyright in this document is the property of Nu-Wall Aluminium Cladding Limited. All rights reserved. Nu-Wall is a registered trademark of Aluminium Product Brands NZ Limited	Checked by: RL, GT	Scale: 1:2 @ A4



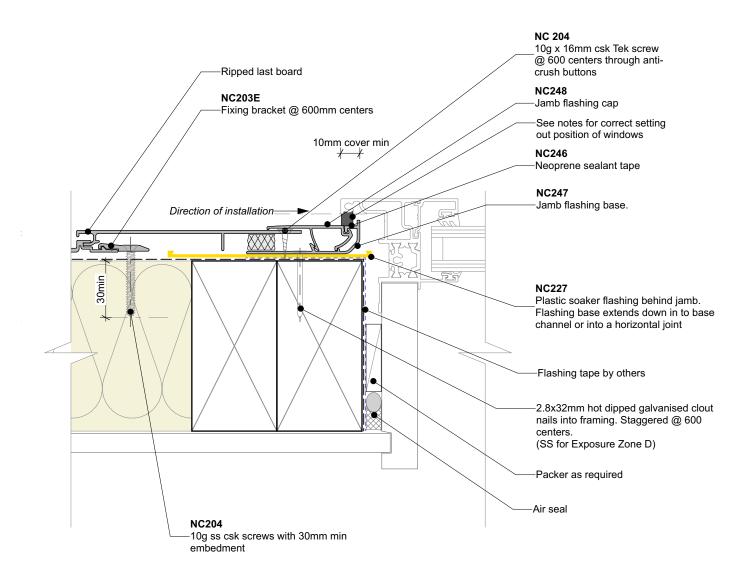
· Cladding fixings omitted for clarity

Window setting out notes: (from face of air barrier) • 24mm from wall underlay to window fin





Nu-Wall cladding vertical direct fix	NW-VDF	NW-VDF-010.02	
Typical sill section - NC247 and NC248 assembly	Drawn by: Nu-Wall	Date: 28/7/22	
© 2021 copyright in this document is the property of Nu-Wall Aluminium Cladding Limited. All rights reserved. Nu-Wall is a registered trademark of Aluminium Product Brands NZ Limited	Checked by: RL, GT	Scale: 1:2 @ A4	



· Cladding fixings omitted for clarity

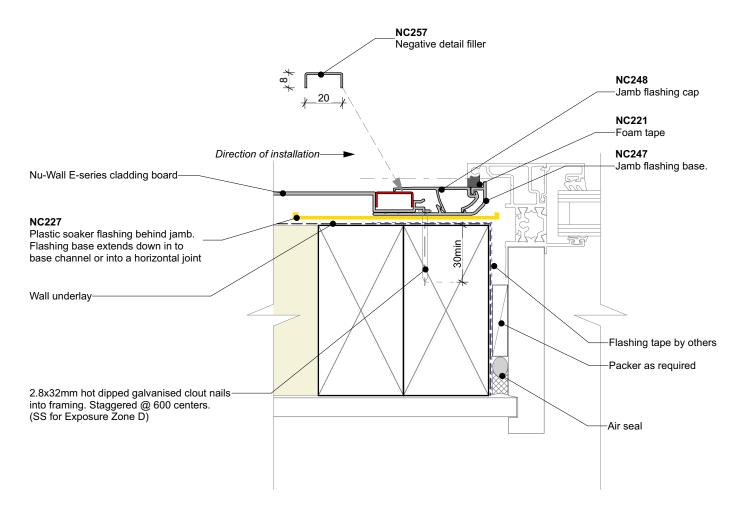
Window setting out notes: (from face of air barrier)

• 24mm from underlay to window fin





Nu-Wall cladding vertical direct fix	NW-VDF-011.02	
Typical jamb section - NC247 and NC248 assembly	Drawn by: Nu-Wall	Date: 28/7/22
© 2021 copyright in this document is the property of Nu-Wall Aluminium Cladding Limited. All rights reserved. Nu-Wall is a registered trademark of Aluminium Product Brands NZ Limited	Checked by: RL, GT	Scale: 1:2 @ A4



· Cladding fixings omitted for clarity

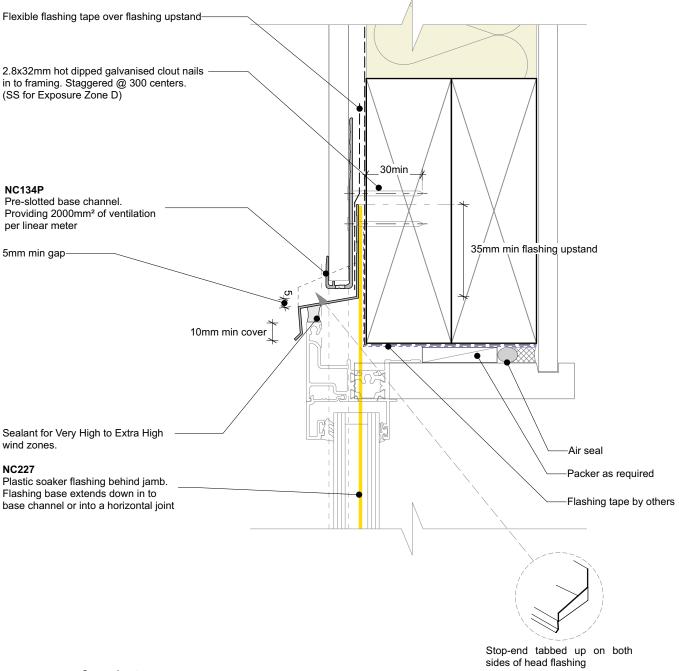
Window setting out notes: (from face of air barrier)

• 24mm from underlay to window fin





Nu-Wall cladding vertical direct fix	NW-VDF-012.02	
Typical jamb section with negative detail filler	Drawn by: Nu-Wall	Date: 28/7/22
© 2021 copyright in this document is the property of Nu-Wall Aluminium Cladding Limited. All rights reserved. Nu-Wall is a registered trademark of Aluminium Product Brands NZ Limited	Checked by: RL, GT	Scale: 1:2 @ A4



· Cladding fixings omitted for clarity

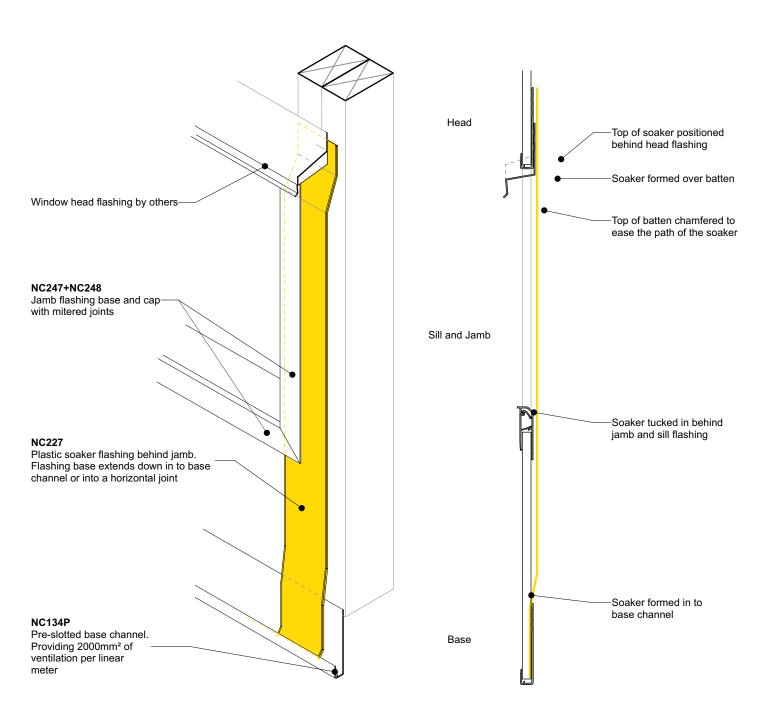
Window setting out notes: (from face of air barrier)

• 24mm from underlay to window fin





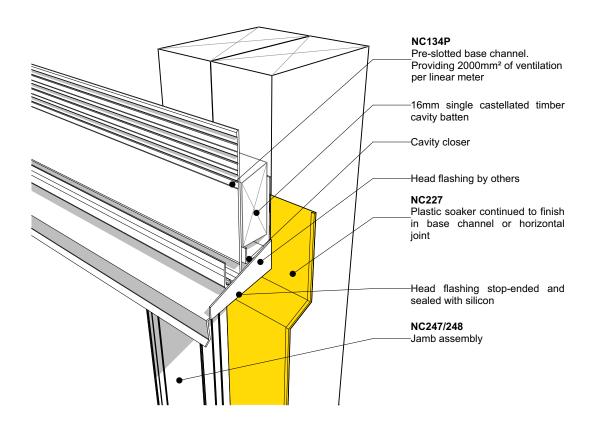
Nu-Wall cladding vertical direct fix	NW-VDF-013.02	
Typical head section	Drawn by: Nu-Wall	Date: 28/7/22
© 2021 copyright in this document is the property of Nu-Wall Aluminium Cladding Limited. All rights reserved. Nu-Wall is a registered trademark of Aluminium Product Brands NZ Limited	Checked by: RL, GT	Scale: 1:2 @ A4



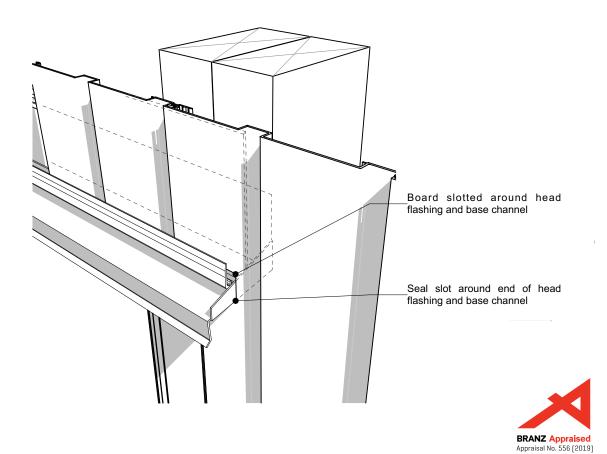




Nu-Wall cladding vertical direct fix	NW-VDF-014.02	
Soaker installation to window jamb	Drawn by: Nu-Wall	Date: 28/7/22
© 2021 copyright in this document is the property of Nu-Wall Aluminium Cladding Limited. All rights reserved. Nu-Wall is a registered trademark of Aluminium Product Brands NZ Limited	Checked by: RL, GT	Scale: 1:2 @ A4

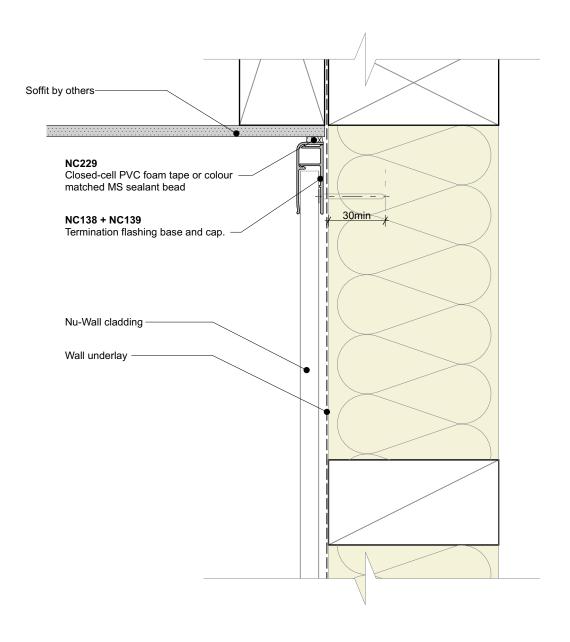


Junction after cladding around window head





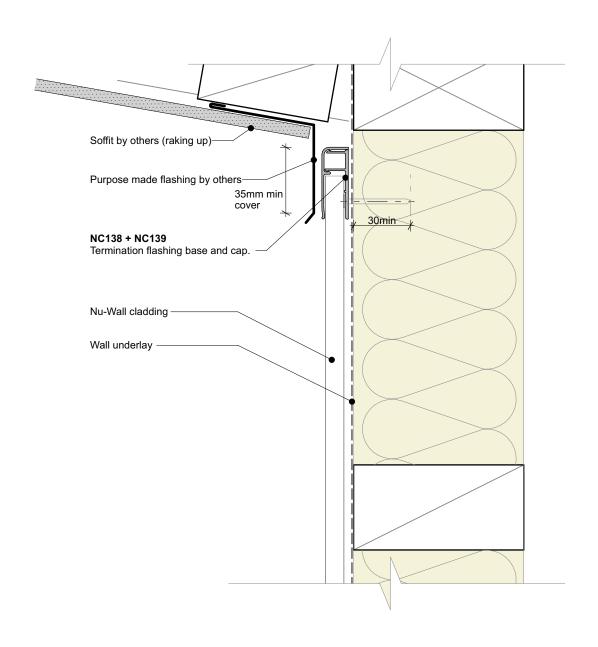
Nu-Wall cladding vertical direct fix	NW-VDF-015.02	
Typical head flashing end detail	Drawn by: Nu-Wall	Date: 28/7/22
© 2021 copyright in this document is the property of Nu-Wall Aluminium Cladding Limited. All rights reserved. Nu-Wall is a registered trademark of Aluminium Product Brands NZ Limited	Checked by: RL, GT	Scale: NTS







Nu-Wall cladding vertical direct fix	NW-VDF-016a.02	
Typical soffit trim	Drawn by: Nu-Wall	Date: 28/7/22
© 2021 copyright in this document is the property of Nu-Wall Aluminium Cladding Limited. All rights reserved. Nu-Wall is a registered trademark of Aluminium Product Brands NZ Limited	Checked by: RL, GT	Scale: 1:2 @ A4

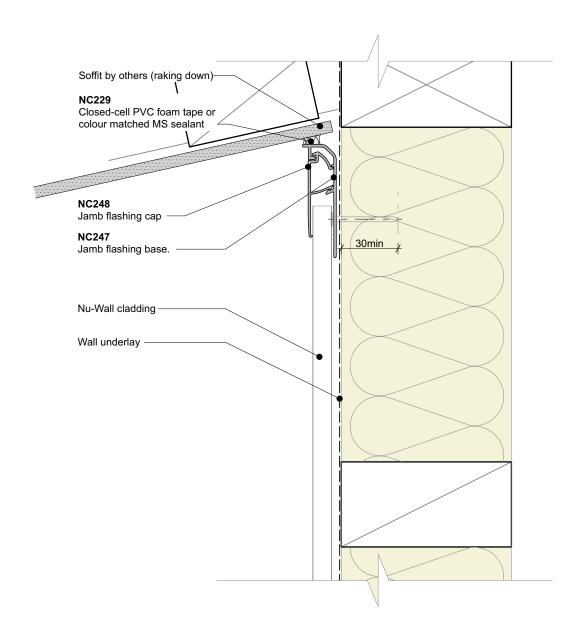








Nu-Wall cladding vertical direct fix	NW-VDF-016b.02	
Typical raking soffit	Drawn by: Nu-Wall	Date: 28/7/22
© 2021 copyright in this document is the property of Nu-Wall Aluminium Cladding Limited. All rights reserved. Nu-Wall is a registered trademark of Aluminium Product Brands NZ Limited	Checked by: RL, GT	Scale: 1:2 @ A4

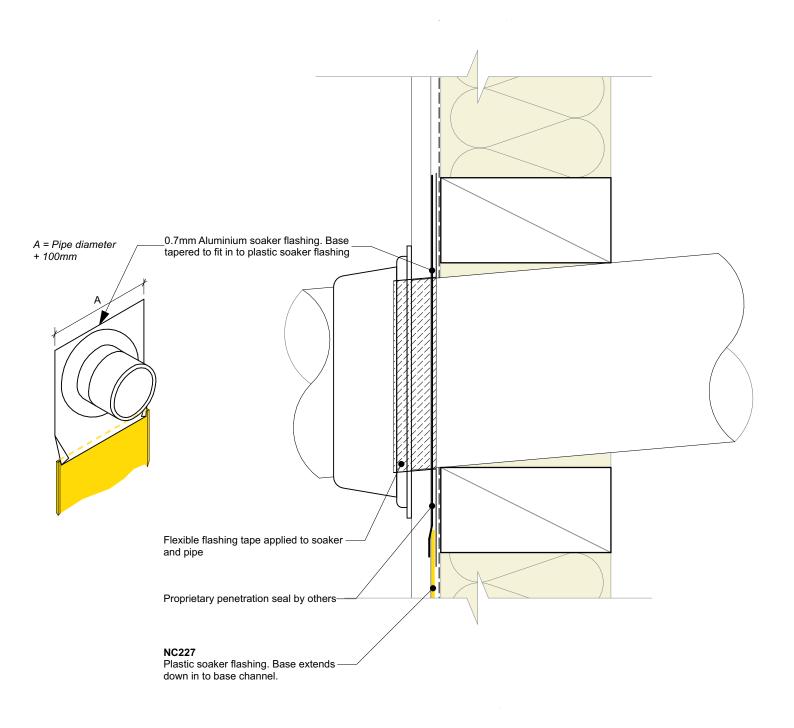








Nu-Wall cladding vertical direct fix	NW-VDF-016c.02	
Typical inverse raking soffit	Drawn by: Nu-Wall	Date: 28/7/22
© 2021 copyright in this document is the property of Nu-Wall Aluminium Cladding Limited. All rights reserved. Nu-Wall is a registered trademark of Aluminium Product Brands NZ Limited	Checked by: RL, GT	Scale: 1:2 @ A4

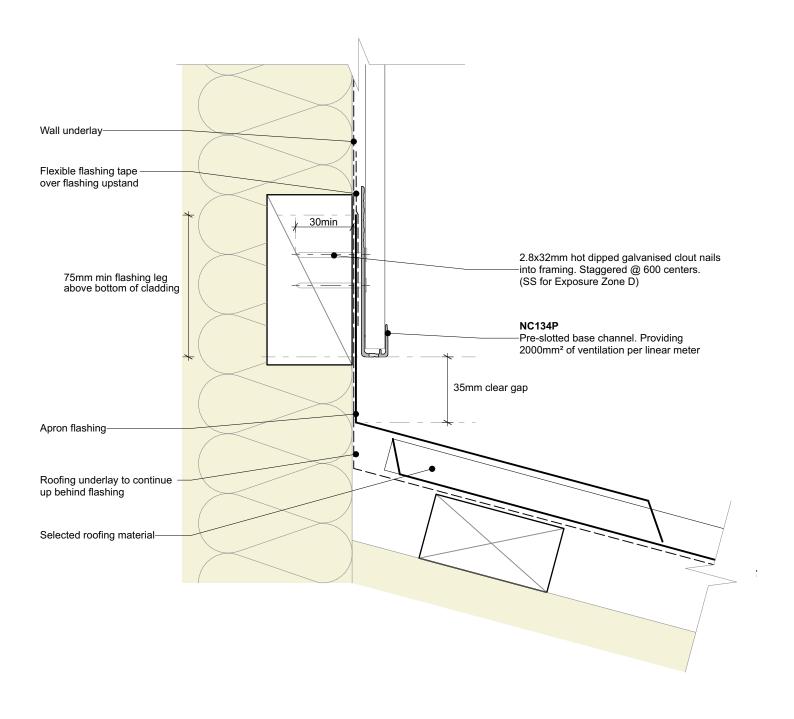








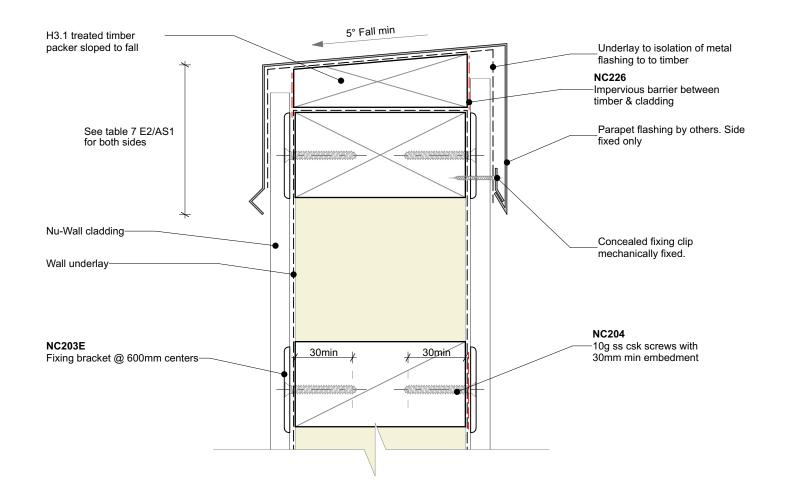
Nu-Wall cladding vertical direct fix	NW-VDF	-017.02
Typical pipe penetration	Drawn by: Nu-Wall	Date: 28/7/22
© 2021 copyright in this document is the property of Nu-Wall Aluminium Cladding Limited. All rights reserved. Nu-Wall is a registered trademark of Aluminium Product Brands NZ Limited	Checked by: RL, GT	Scale: 1:2 @ A4







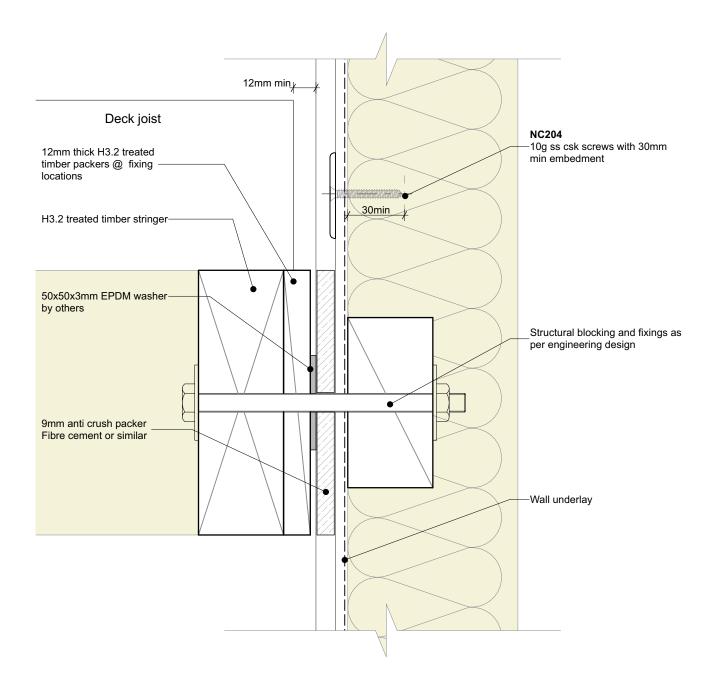
Nu-Wall cladding vertical direct fix	NW-VDF-018.02	
Typical apron, roof to wall junction	Drawn by: Nu-Wall	Date: 28/7/22
© 2021 copyright in this document is the property of Nu-Wall Aluminium Cladding Limited. All rights reserved. Nu-Wall is a registered trademark of Aluminium Product Brands NZ Limited	Checked by: RL, GT	Scale: 1:2 @ A4







Nu-Wall cladding vertical direct fix	NW-VDF-019.02	
Typical parapet to wall	Drawn by: Nu-Wall	Date: 28/7/22
© 2021 copyright in this document is the property of Nu-Wall Aluminium Cladding Limited. All rights reserved. Nu-Wall is a registered trademark of Aluminium Product Brands NZ Limited	Checked by: RL, GT	Scale: 1:2 @ A4



Important:

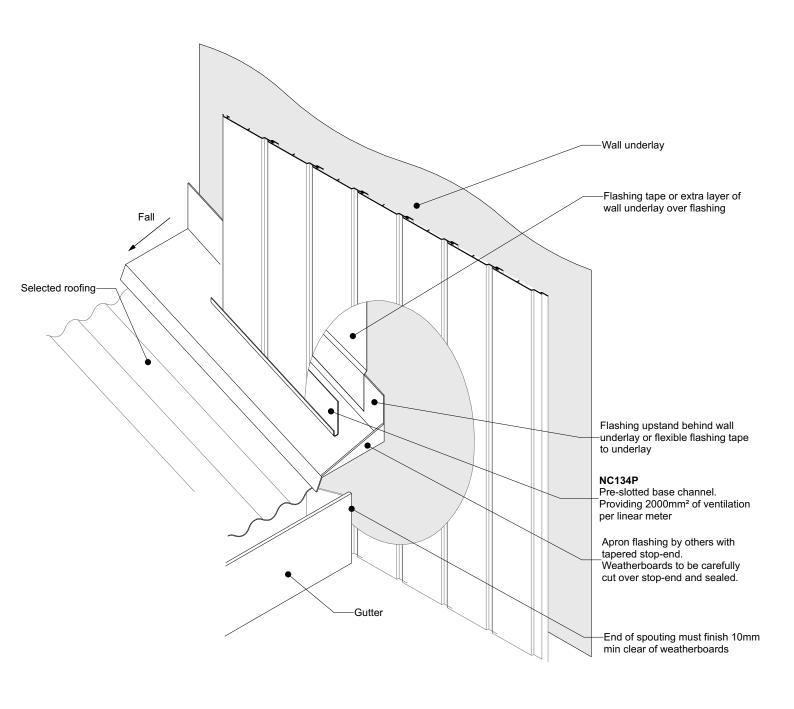
• Nu-Wall is a hollow profile and requires packers to prevent crushing under presure

General note:





Nu-Wall cladding vertical direct fix	NW-VDF-020.02	
Typical deck to wall junction	Drawn by: Nu-Wall	Date: 28/7/22
© 2021 copyright in this document is the property of Nu-Wall Aluminium Cladding Limited. All rights reserved. Nu-Wall is a registered trademark of Aluminium Product Brands NZ Limited	Checked by: RL, GT	Scale: 1:2 @ A4

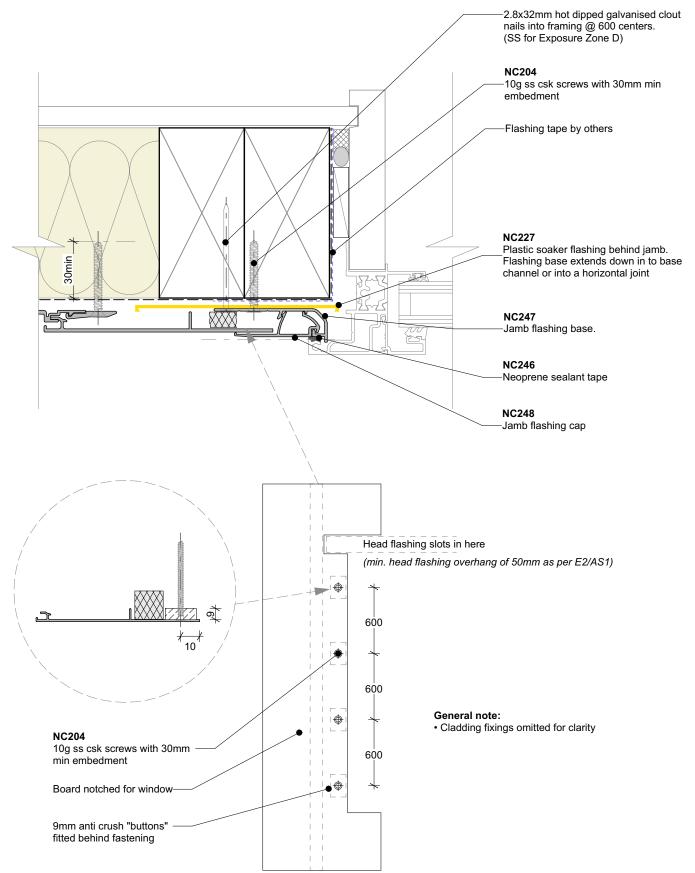








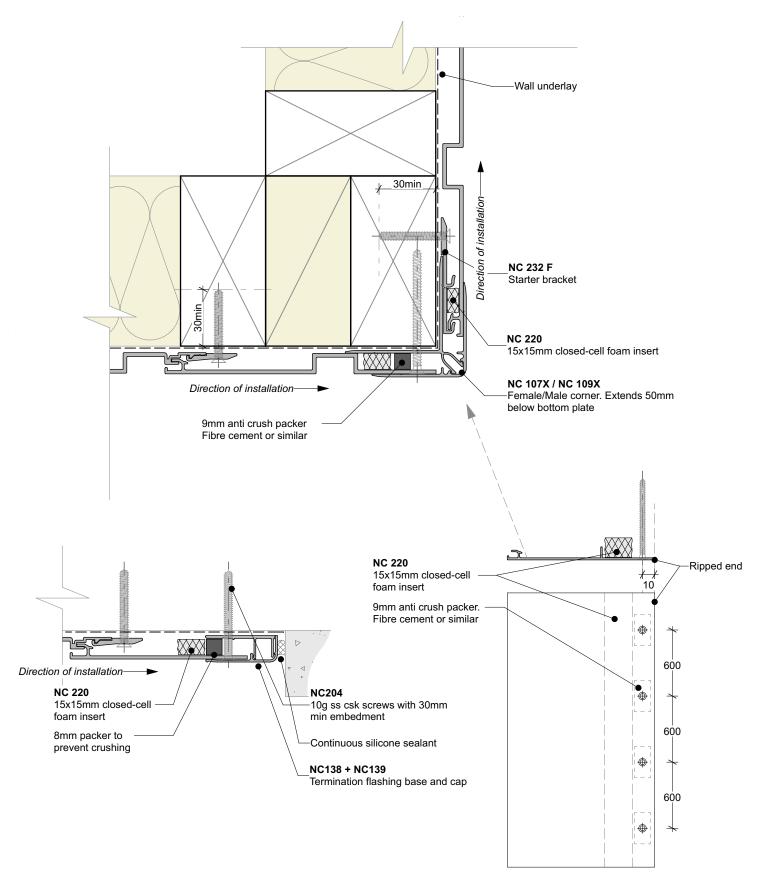
Nu-Wall cladding vertical direct fix	NW-VDF-021.02	
Typical roof and gutter to wall junction	Drawn by: Nu-Wall	Date: 28/7/22
© 2021 copyright in this document is the property of Nu-Wall Aluminium Cladding Limited. All rights reserved. Nu-Wall is a registered trademark of Aluminium Product Brands NZ Limited	Checked by: RL, GT	Scale: 1:2 @ A4







Nu-Wall cladding vertical direct fix	NW-VDF-022.02	
Notching board around window jamb	Drawn by: Nu-Wall	Date: 28/7/22
© 2021 copyright in this document is the property of Nu-Wall Aluminium Cladding Limited. All rights reserved. Nu-Wall is a registered trademark of Aluminium Product Brands NZ Limited	Checked by: RL, GT	Scale: NTS

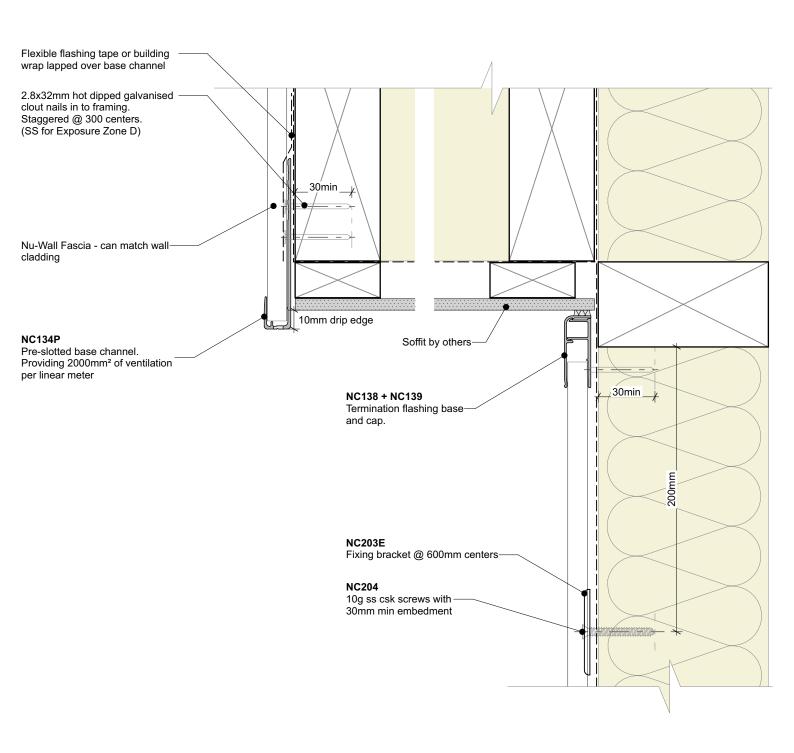


- Cladding fixings omitted for clarity
- When finishing a wall with a ripped board, the board must be fixed with a counter sunk screw @ 600mm centres





Nu-Wall cladding vertical direct fix	NW-VDF-023.02	
Ripped board to end of wall junction	Drawn by: Nu-Wall	Date: 28/7/22
© 2021 copyright in this document is the property of Nu-Wall Aluminium Cladding Limited. All rights reserved. Nu-Wall is a registered trademark of Aluminium Product Brands NZ Limited	Checked by: RL, GT	Scale: NTS

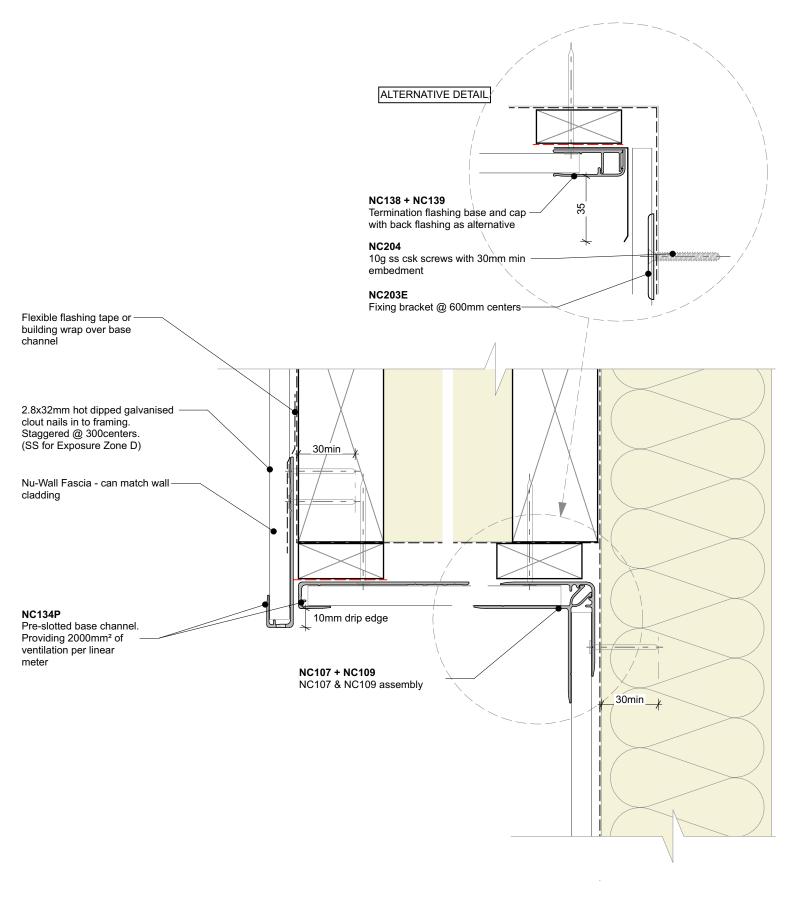








Nu-Wall cladding vertical direct fix	NW-VDF-024.02	
Typical Nu-Wall fascia to soffit	Drawn by: Nu-Wall	Date: 28/7/22
© 2021 copyright in this document is the property of Nu-Wall Aluminium Cladding Limited. All rights reserved. Nu-Wall is a registered trademark of Aluminium Product Brands NZ Limited	Checked by: RL, GT	Scale: 1:2 @ A4

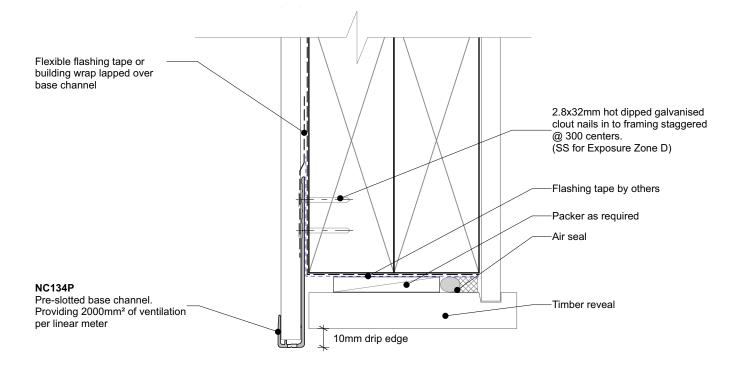




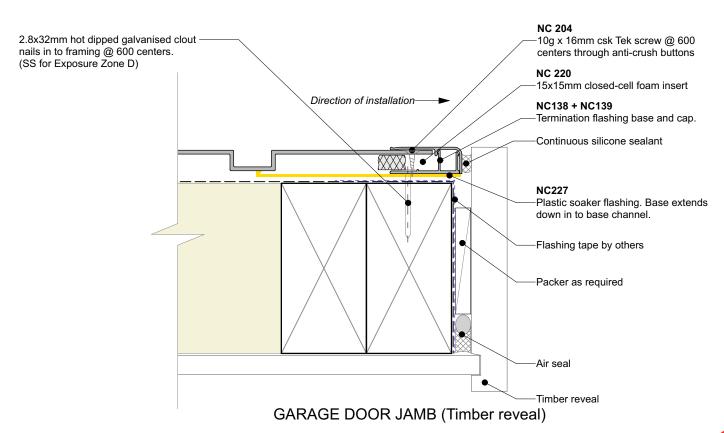




Nu-Wall cladding vertical direct fix	NW-VDF-025.02	
Typical Nu-Wall to fascia - soffit - wall (with alternative)	Drawn by: Nu-Wall	Date: 28/7/22
© 2021 copyright in this document is the property of Nu-Wall Aluminium Cladding Limited. All rights reserved. Nu-Wall is a registered trademark of Aluminium Product Brands NZ Limited	Checked by: RL, GT	Scale: 1:2 @ A4



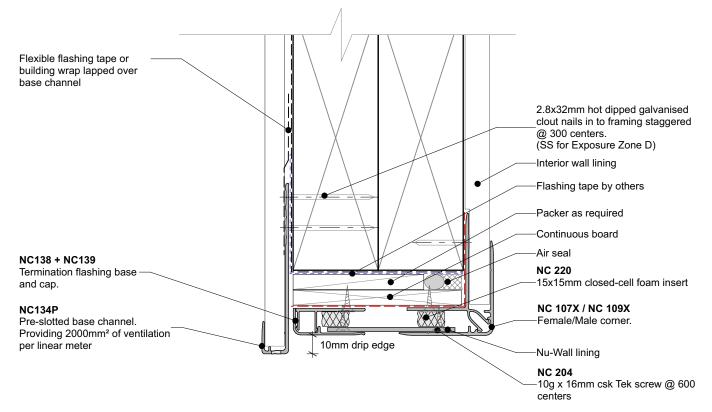
GARAGE DOOR HEAD (Timber reveal)



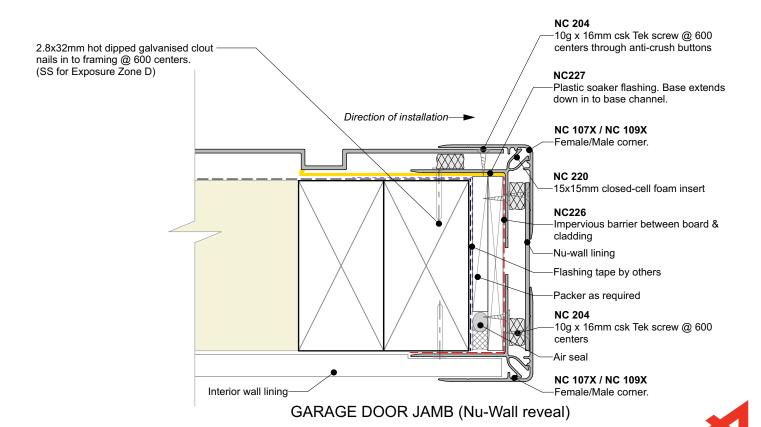




Nu-Wall cladding vertical direct fix	NW-VDF-026.02	
Typical garage door head - jamb (Timber reveal)	Drawn by: Nu-Wall	Date: 28/7/22
© 2021 copyright in this document is the property of Nu-Wall Aluminium Cladding Limited. All rights reserved. Nu-Wall is a registered trademark of Aluminium Product Brands NZ Limited	Checked by: RL, GT	Scale: 1:2 @ A4

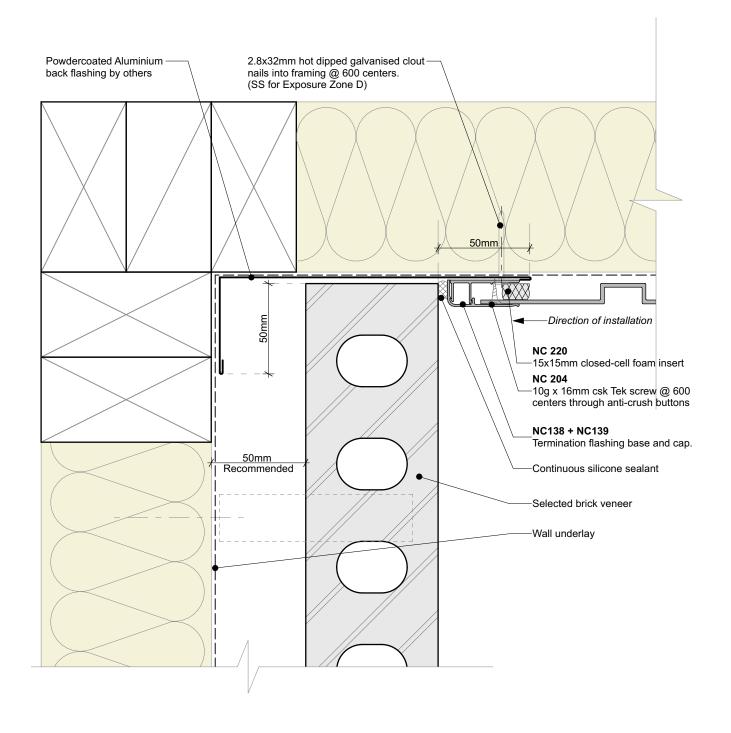


GARAGE DOOR HEAD (Nu-Wall reveal)



Nu-Wall cladding vertical direct fix	NW-VDF-026b.02		
nu- wall	Typical garage door head - jamb (Nu-Wall Reveal Profile)	Drawn by: Nu-Wall	Date: 28/7/22
CLADDING	© 2021 copyright in this document is the property of Nu-Wall Aluminium Cladding Limited. All rights reserved. Nu-Wall is a registered trademark of Aluminium Product Brands NZ Limited	Checked by: RL, GT	Scale: 1:2 @ A4

BRANZ Appraised Appraisal No. 556 [2019]

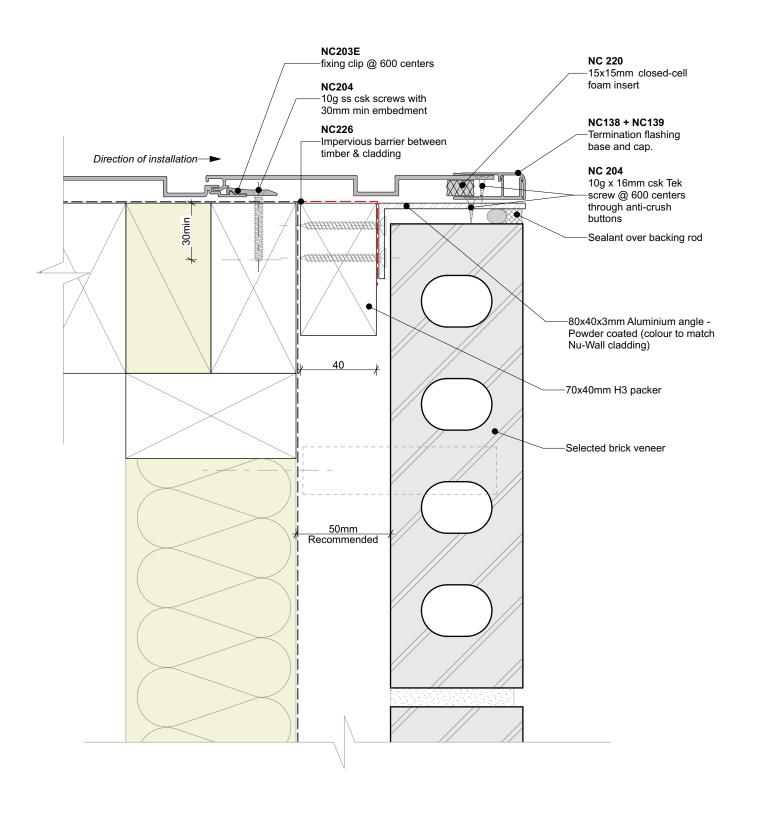


- Cladding fixings omitted for clarity
- When finishing a wall with a ripped board, the board must be direct fixed with a counter sunk screw @ 600mm centres





Nu-Wall cladding vertical direct fix	NW-VDF-027.02	
Typical Nu-Wall to brick internal corner	Drawn by: Nu-Wall	Date: 28/7/22
© 2021 copyright in this document is the property of Nu-Wall Aluminium Cladding Limited. All rights reserved. Nu-Wall is a registered trademark of Aluminium Product Brands NZ Limited	Checked by: RL, GT	Scale: 1:2 @ A4

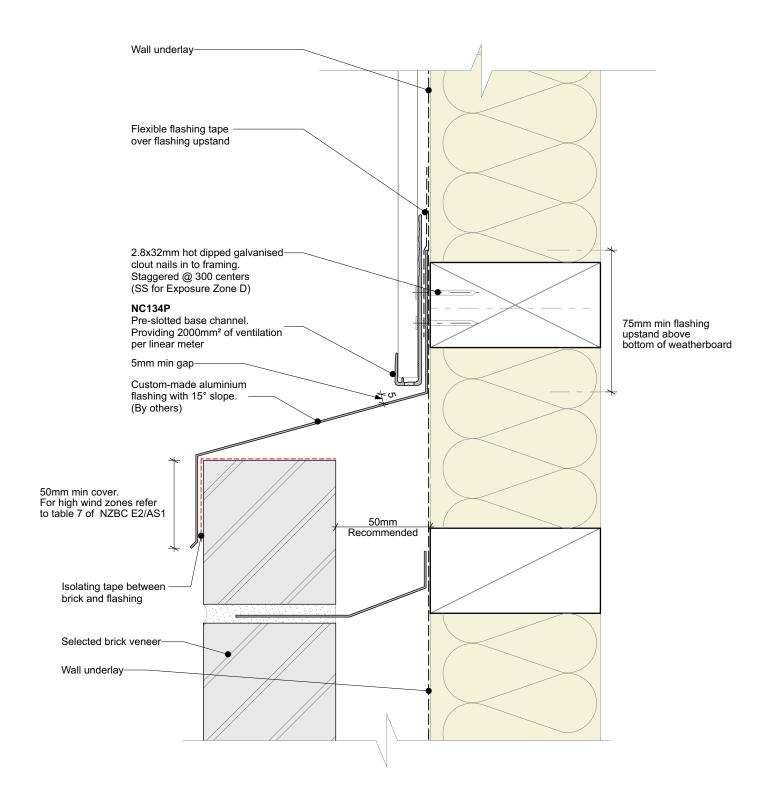


- Cladding fixings omitted for clarity
- When finishing a wall with a ripped board, the board must be direct fixed with a counter sunk screw @ 600mm centres





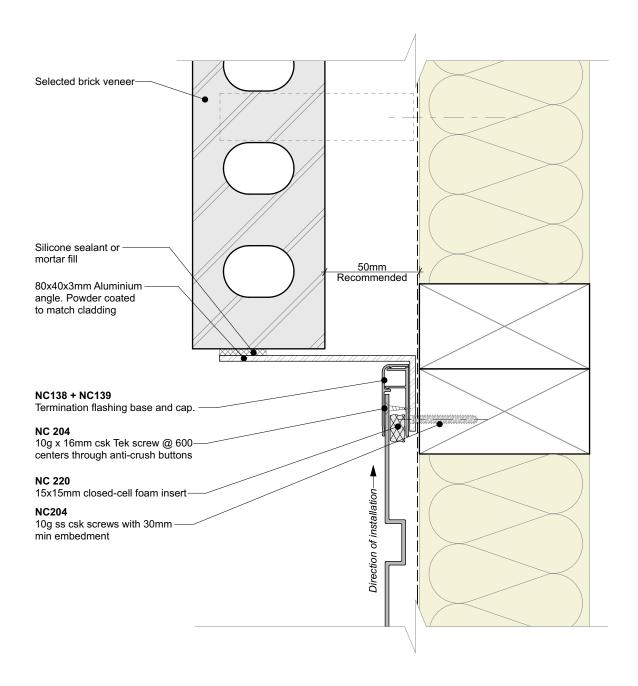
Nu-Wall cladding vertical direct fix	NW-VDF-028.02	
Typical Nu-Wall to brick external corner NC138 and NC139	Drawn by: Nu-Wall	Date: 28/7/22
© 2021 copyright in this document is the property of Nu-Wall Aluminium Cladding Limited. All rights reserved. Nu-Wall is a registered trademark of Aluminium Product Brands NZ Limited	Checked by: RL, GT	Scale: 1:2 @ A4







Nu-Wall cladding vertical direct fix	NW-VDF-029.02	
Typical Nu-Wall to brick horizontal junction	Drawn by: Nu-Wall	Date: 28/7/22
© 2021 copyright in this document is the property of Nu-Wall Aluminium Cladding Limited. All rights reserved. Nu-Wall is a registered trademark of Aluminium Product Brands NZ Limited	Checked by: RL, GT	Scale: 1:2 @ A4

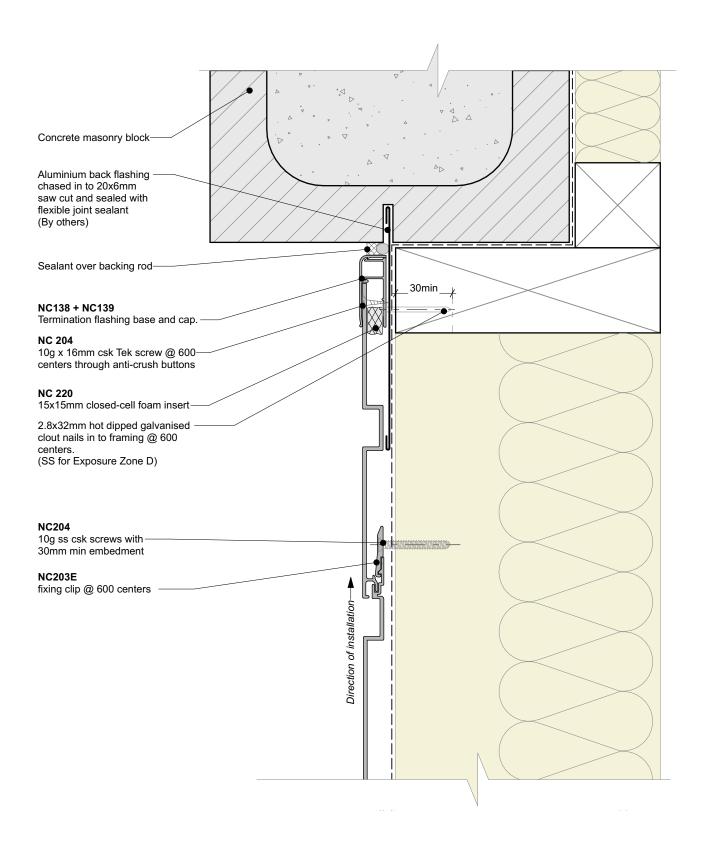


- Cladding fixings omitted for clarity
- When finishing a wall with a ripped board, the board must be direct fixed with a counter sunk screw @ 600mm centres





Nu-Wall cladding vertical direct fix	NW-VDF-030.02	
Typical Nu-Wall to brick vertical junction	Drawn by: Nu-Wall	Date: 28/7/22
© 2021 copyright in this document is the property of Nu-Wall Aluminium Cladding Limited. All rights reserved. Nu-Wall is a registered trademark of Aluminium Product Brands NZ Limited	Checked by: RL, GT	Scale: 1:2 @ A4

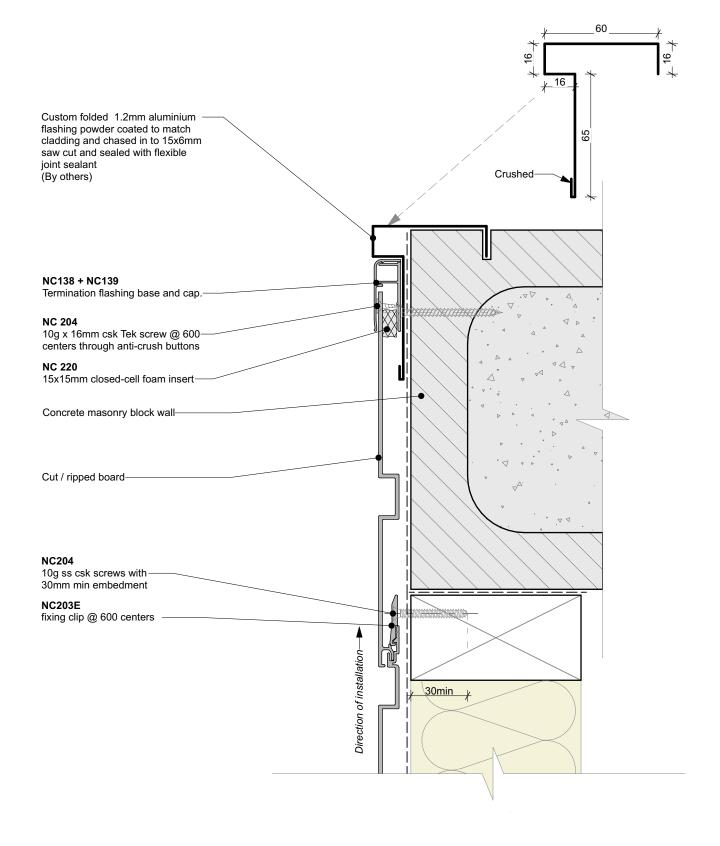


- Cladding fixings omitted for clarity
- When finishing a wall with a ripped board, the board must be direct fixed with a counter sunk screw @ 600mm centres





Nu-Wall cladding vertical direct fix	NW-VDF-031.02	
Typical Nu-Wall to concrete masonry vertical junction	Drawn by: Nu-Wall	Date: 28/7/22
© 2021 copyright in this document is the property of Nu-Wall Aluminium Cladding Limited. All rights reserved. Nu-Wall is a registered trademark of Aluminium Product Brands NZ Limited	Checked by: RL, GT	Scale: 1:2 @ A4

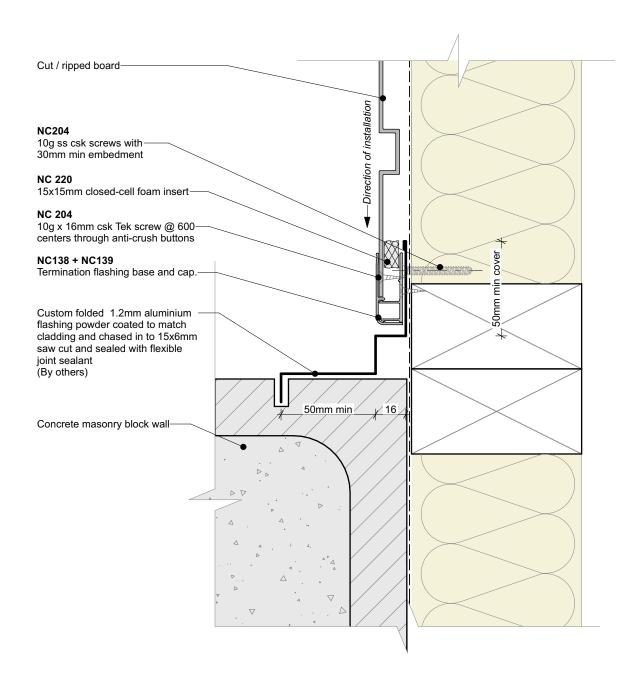


- Cladding fixings omitted for clarity
- When finishing a wall with a ripped board, the board must be direct fixed with a counter sunk screw @ 600mm centres





Nu-Wall cladding vertical direct fix	NW-VDF-032.02	
Typical Nu-Wall to concrete masonry external corner	Drawn by: Nu-Wall	Date: 28/7/22
© 2021 copyright in this document is the property of Nu-Wall Aluminium Cladding Limited. All rights reserved. Nu-Wall is a registered trademark of Aluminium Product Brands NZ Limited	Checked by: RL, GT	Scale: 1:2 @ A4



- Cladding fixings omitted for clarity
- When finishing a wall with a ripped board, the board must be direct fixed with a counter sunk screw @ 600mm centres





Nu-Wall cladding vertical direct fix	NW-VDF-033.02	
Typical Nu-Wall to concrete masonry internal corner	Drawn by: Nu-Wall	Date: 28/7/22
© 2021 copyright in this document is the property of Nu-Wall Aluminium Cladding Limited. All rights reserved. Nu-Wall is a registered trademark of Aluminium Product Brands NZ Limited	Checked by: RL, GT	Scale: 1:2 @ A4